

EU referendum poll - what will Brexit mean for UK drivers and riders?





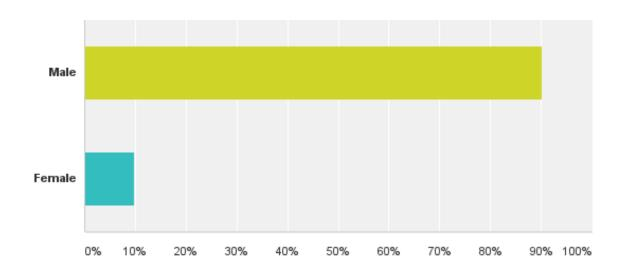
1588 total responses

Date Created: Monday, June 27, 2016

Complete Responses: 1532

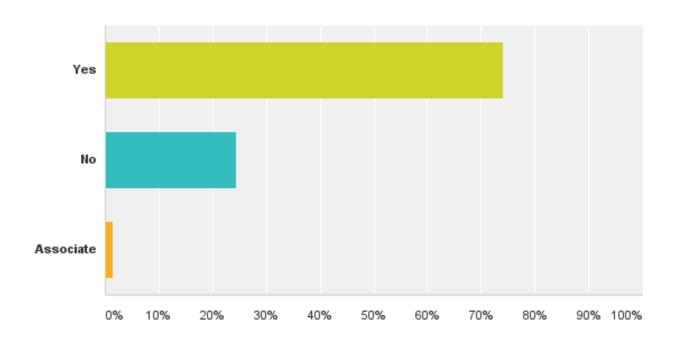
Q1: Your gender:





Q2: Are you a member of IAM RoadSmart?*



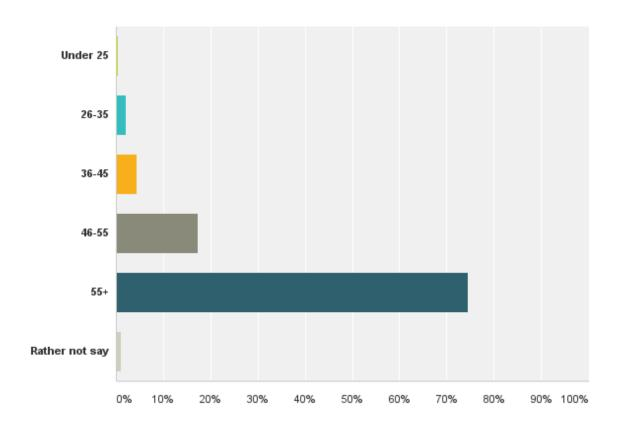


*An IAM RoadSmart member is someone who has passed the advanced driving or riding test.

An associate is someone who is preparing to take the advanced driving or riding test.

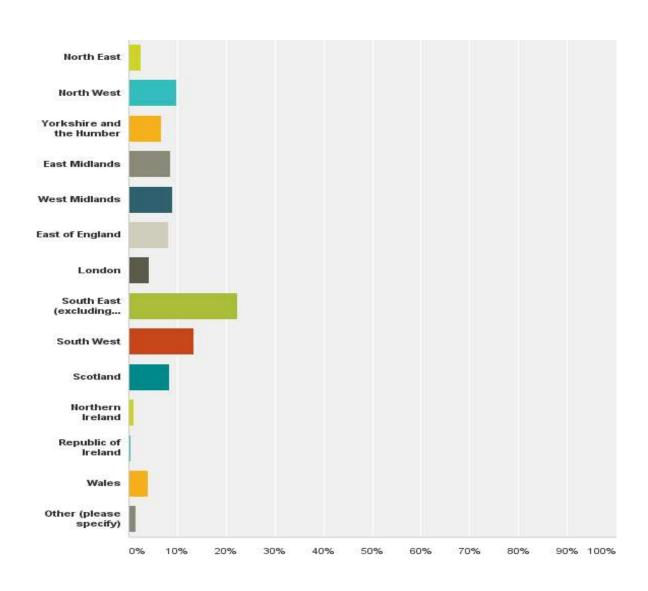
Q3: Age





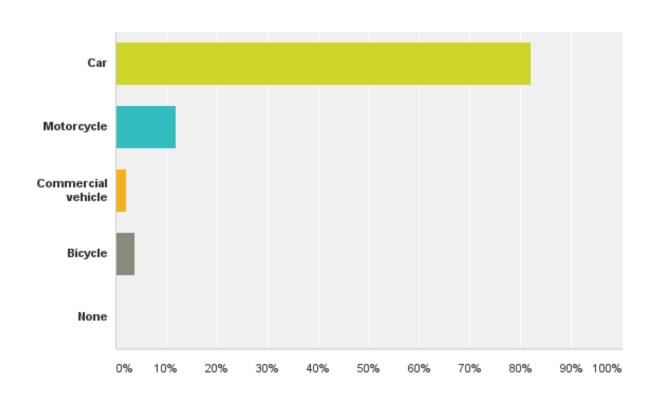
Q4: Where do you live?





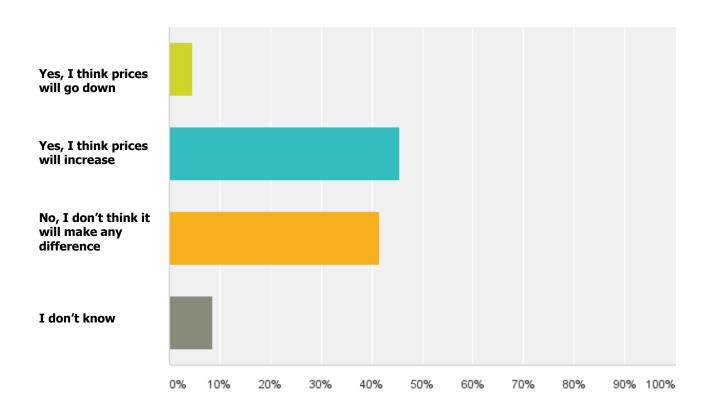
Q5: Which vehicle do you predominantly use?





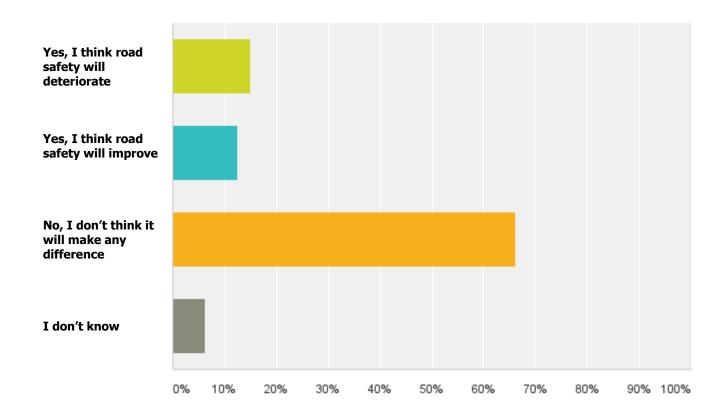
Q6: Do you think the decision to leave the EU will have an impact on costs for UK drivers and riders?





Q7: Do you think the decision to leave the EU will have an impact on road safety in the UK?





Q8: How do you think the UK's ability to influence key motoring issues will change after Brexit?



	Better able	Less able	No change	Don't know	Total	Weighted Average
Control fuel prices at the pump	23.04%	28.53%	42.74%	5.69%		
	352	436	653	87	1,528	2.31
Improve emission standards from	21.84%	32.98%	40.26%	4.92%		
vehicles	333	503	614	75	1,525	2.28
Improved consumer information on real-	26.03%	25.70%	39.48%	8.79%		
world fuel consumption	397	392	602	134	1,525	2.3
Control the costs of driving abroad such	9.66%	52.10%	28.78%	9.46%		
as insurance costs	147	793	438	144	1,522	2.3
Improve the standard of driver and rider	29.33%	12.86%	51.44%	6.36%		
training and testing	447	196	784	97	1,524	2.3
Tracking down foreign drivers who	21.19%	48.43%	24.15%	6.23%		
commit offences in the UK	323	738	368	95	1,524	2.1



Any questions: policy@iam.org.uk